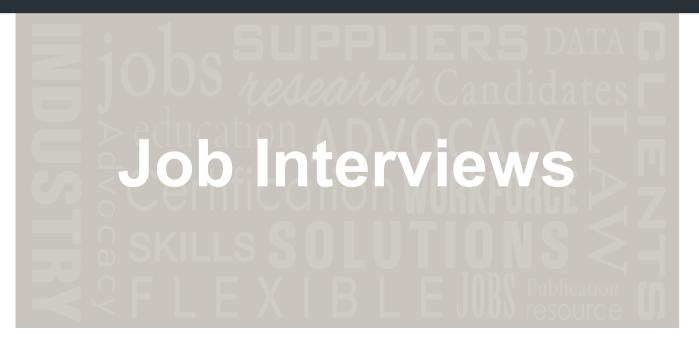


ASA Workforce Monitor - Winter 2023



Background and Methodology

Methodology

This survey was conducted online within the U.S. by The Harris Poll on behalf of ASA from October 27–31, 2022, among a total of 2,019 U.S. adults age 18 and older of whom 1,140 were employed.

The sampling precision of Harris online polls is measured by using a Bayesian credible interval. For this study, the sample data is accurate to within +/- 2.8 percentage points using a 95% confidence level. Contact ASA with further questions about the methodology.

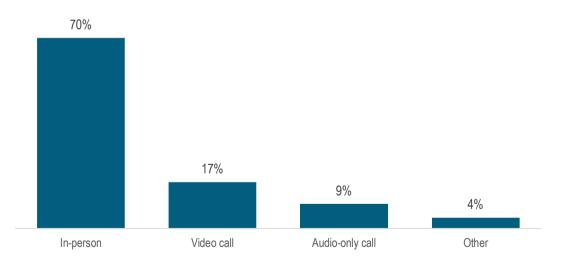
Note when reading tables

Circles on data points represent a statistical significance



Most Would Prefer In-Person Job Interview

Preferred Interview Method



Q9 What would be your preferred method to interview for a job? Base = U.S. adults; n = 2,019

Hispanic, White, and Black Adults Share Preference for In-Person Interviews

Column %	Hispanic (n=231)	Black (n=241)	White (n=1409)
In-person	67%	65%	74%
Video call	20%	21%	16%
Audio-only call	13%	9%	7%
Other	1%	5%	4%

Oval indicates significant difference.



Q9 What would be your preferred method to interview for a job? Base = U.S. adults; n = 2,019

All Generations Prefer In-Person Interviews, Though To Differing Degrees

Column %	Gen Z (n=244)	Millennials (n=503)	Gen X (n=537)	Baby Boomers (n=626)
In-person	63%	63%	69%	79%
Video call	21%	23%	18%	12%
Audio-only call	14%	12%	9%	4%
Other	1%	2%	3%	5%

Oval indicates significant difference.

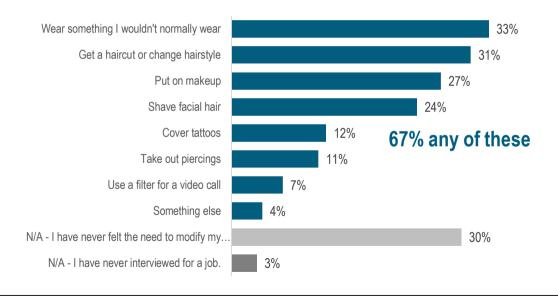


Q9 What would be your preferred method to interview for a job? Base = U.S. adults; n = 2,019

ASA Workforce Monitor – Winter 2023

Two-thirds Have Ever Modified Their Appearance for a Job Interview

Taken Step to Modify Appearance



Q10 Which of the following have you ever felt the need to do to modify your appearance for a job interview? Please select all that apply Base = U.S. adults; n = 2,019

Men are More Likely Than Women to Have Gotten a Haircut or Changed Hairstyle for an Interview

% Taken step to modify appearance before job interview	Male (n=917)	Female (n=1088)
Get a haircut or change hairstyle	39%	23%
Put on makeup	5%	48%
Shave facial hair	41%	7%
Cover tattoos	15%	9%

Oval indicates significant difference. Only items with significant differences shown



Q10 Which of the following have you ever felt the need to do to modify your appearance for a job interview? Please select all that apply Base = U.S. adults; n = 2,019

Parents of a Child Under 18 More Likely to Have Modified Appearance for Job Interview

% Taken step to modify appearance before job interview	Parent of child under 18 (n=654)	No child under 18 (n=1365)
Wear something I wouldn't normally wear	39%	30%
Put on makeup	34%	24%
Shave facial hair	28%	22%
Cover tattoos	19%	9%
Take out piercings	19%	7%
Use a filter for a video call	13%	4%
N/A - I have never felt the need to modify my appearance for a job interview.	21%	34%

Oval indicates significant difference. Only items with significant differences shown

White Adults Less Likely to Have Felt Need to Modify Appearance for Job Interview

% Taken step to modify appearance before job interview	Hispanic (n=231)	Black (n=241)	White (n=1409)
Ever felt the need to modify their appearance for a job interview (NET)	74%	73%	65%
Shave facial hair	25%	33%	22%
Cover tattoos	19%	17%	10%
Take out piercings	18%	14%	9%
Use a filter for a video call	10%	11%	5%
Something else	7%	8%	2%
N/A - I have never felt the need to modify my appearance for a job interview.	20%	26%	32%

Oval indicates significant difference. Only items with significant differences shown



Q10 Which of the following have you ever felt the need to do to modify your appearance for a job interview? Please select all that apply

Younger Generations are More Likely to Have Modified Appearance for Job Interview

% Taken step to modify appearance before job interview	Gen Z (n=244)	Millennials (n=503)	Gen X (n=537)	Baby Boomers (n=626)
Wear something I wouldn't normally wear	33%	43%	38%	24%
Get a haircut or change hairstyle	37%	32%	35%	25%
Put on makeup	30%	32%	29%	20%
Shave facial hair	30%	30%	29%	13%
Cover tattoos	20%	21%	12%	2%
Take out piercings	26%	20%	8%	1%
Use a filter for a video call	12%	11%	7%	1%
Something else	6%	6%	4%	1%
N/A - I have never felt the need to modify my appearance for a job interview.	11%	18%	25%	48%

Oval indicates significant difference. Only items with significant differences shown

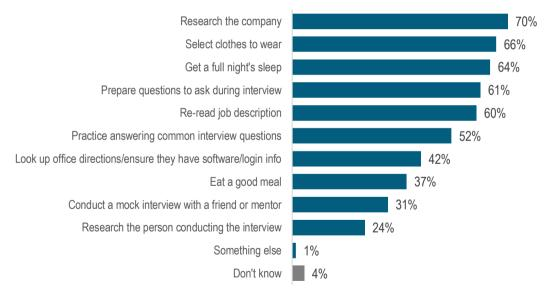


Q10 Which of the following have you ever felt the need to do to modify your appearance for a job interview? Please select all that apply Base = U.S. adults; n = 2,019

ASA Workforce Monitor – Winter 2023

Researching the Company is Most Important Job Interview Preparation Step

Most Important Job Interview Preparation Measures





Women Rank Many Interview Prep Strategies as More Important Than Men Do

% Indicating measure is among most important for job interview prep	Male (n=917)	Female (n=1088)
Research the company	66%	73%
Select clothes to wear	60%	72%
Get a full night's sleep	61%	68%
Prepare questions to ask during interview	56%	66%
Re-read job description	56%	63%
Practice answering common interview questions	46%	56%
Look up directions to the office or ensure they have software/login info in advance	37%	47%
Eat a good meal	40%	35%
Conduct a mock interview with a friend or mentor	27%	35%
Research the person conducting the interview	26%	21%

Oval indicates significant difference. Only items with significant differences shown

ASA

Higher Income Respondents Tend to See More Importance for Interview Prep Measures

% Indicating measure is among most important for job interview prep	Less Than \$50k (n=676)	\$50k-\$74.9k (n=391)	\$75k-\$99.9k (n=328)	\$100k+ (n=587)
Research the company	58%	68%	73%	79%
Select clothes to wear	60%	65%	71%	70%
Get a full night's sleep	61%	69%	65%	65%
Prepare questions to ask during interview	51%	60%	67%	68%
Re-read job description	48%	60%	62%	69%
Practice answering common interview questions	46%	54%	54%	55%
Look up directions to the office or ensure they have software/login info in advance	31%	41%	44%	50%
Eat a good meal	41%	38%	37%	34%
Conduct a mock interview with a friend or mentor	26%	33%	33%	34%

Oval indicates significant difference. Only items with significant differences shown



White Adults Rank Several Interview Prep Strategies as More Important Than Hispanic or Black Adults Do

% Indicating measure is among most important for job interview prep	Hispanic (n=231)	Black (n=241)	White (n=1409)
Research the company	58%	58%	76%
Select clothes to wear	58%	61%	70%
Get a full night's sleep	59%	60%	67%
Prepare questions to ask during interview	58%	48%	65%
Re-read job description	54%	45%	65%
Look up directions to the office or ensure they have software/login info in advance	35%	31%	46%
Eat a good meal	38%	47%	35%

Oval indicates significant difference. Only items with significant differences shown

Importance of Interview Prep Steps Varies by Generation

% Indicating measure is among most important for job interview prep	Gen Z (n=244)	Millennials (n=503)	Gen X (n=537)	Baby Boomers (n=626)
Research the company	55%	62%	72%	83%
Select clothes to wear	60%	61%	66%	73%
Prepare questions to ask during interview	47%	55%	64%	70%
Re-read job description	52%	53%	59%	69%
Look up directions to the office or ensure they have software/login info in advance	30%	40%	44%	46%
Eat a good meal	48%	41%	40%	28%
Research the person conducting the interview	25%	28%	23%	20%

Oval indicates significant difference. Only items with significant differences shown



Men Would Feel More Comfortable Asking for a Raise than Women

% Somewhat/strongly agree with statement	Male	Female
I would be perfectly comfortable asking a supervisor for a raise	70%	58%
People working 100% in-office have an advantage over those working 100% remotely when it comes to getting raises, bonuses, and promotions	60%	52%
I am worried about layoffs at my company in the next 6 months	45%	34%

Oval indicates significant difference. Only items with significant differences shown



Q12 How much do you agree or disagree with each of the following statements about work/workplaces? Base = Varies